Platine fürs flache Oberteil
PCB for the flat top

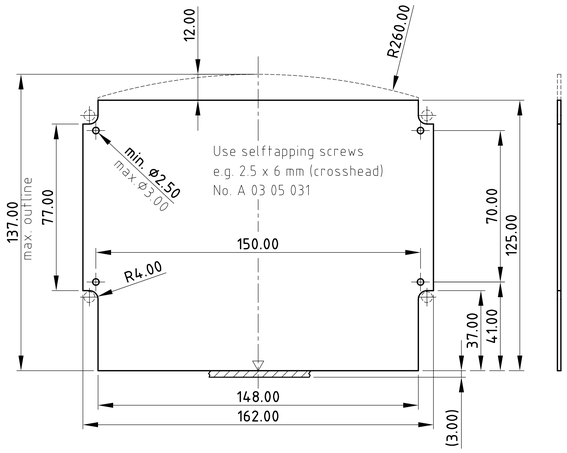

SCHNITT C-C
section

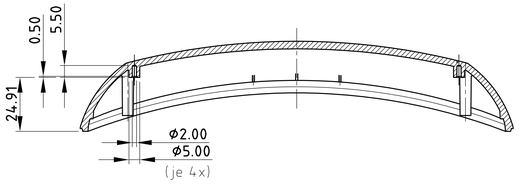

SCHNITT B-B
section

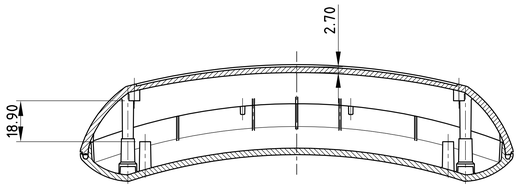

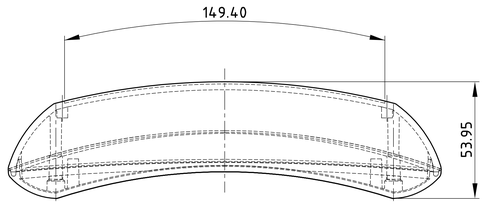

SCHNITT C-C
section

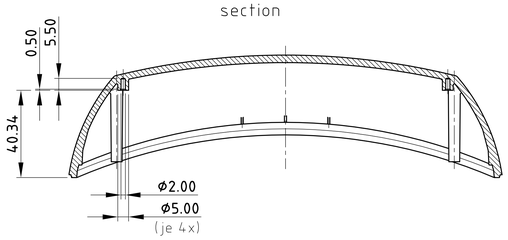

SCHNITT B-B
section

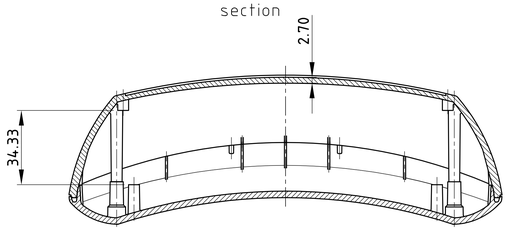

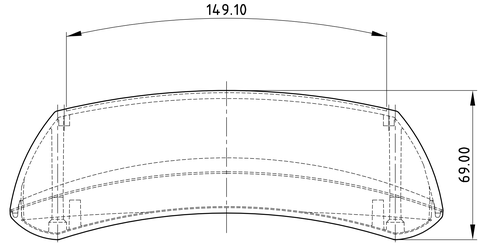

Platine fürs hohe Oberteil
PCB for the high top

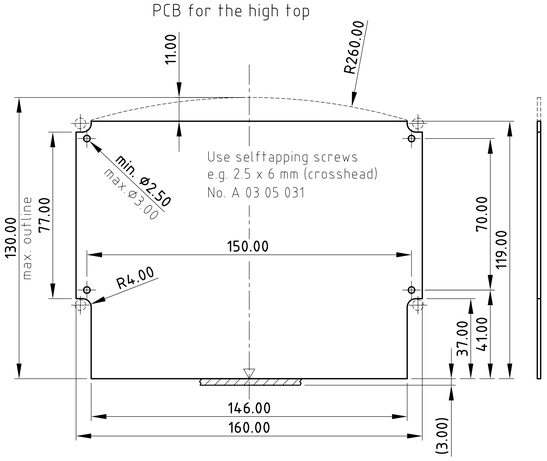

Displayblende
Display trim

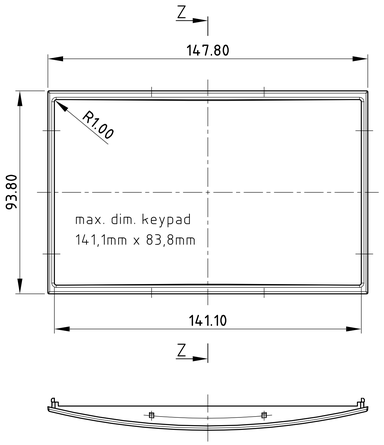

SCHNITT Z-Z
section

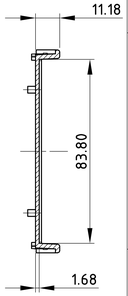

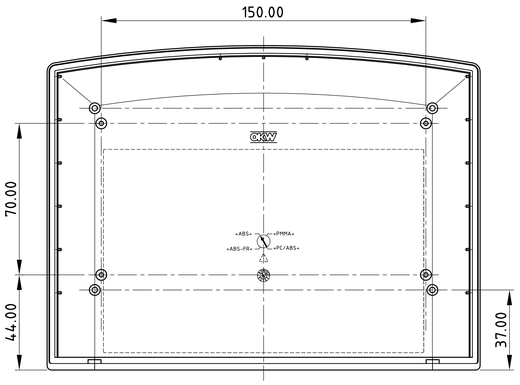

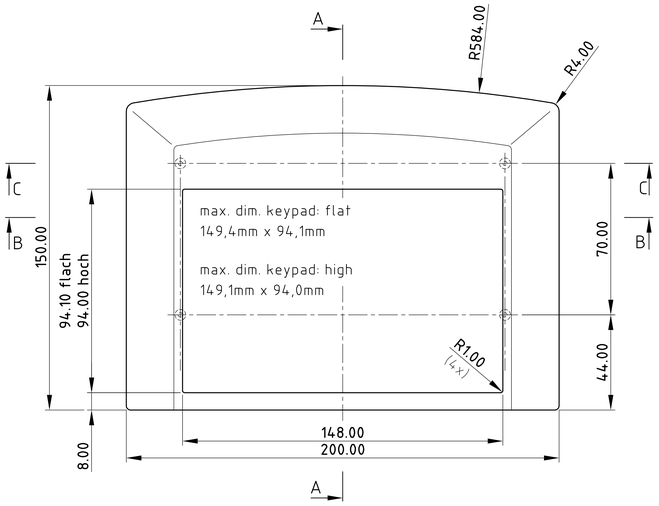

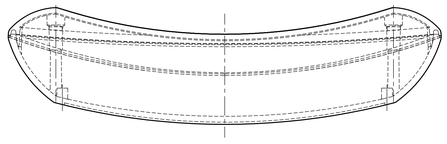

SCHNITT A-A
section

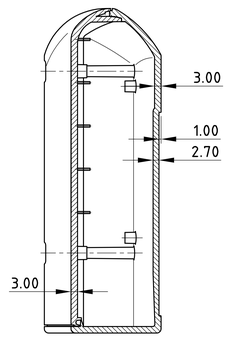

SCHNITT A-A
section

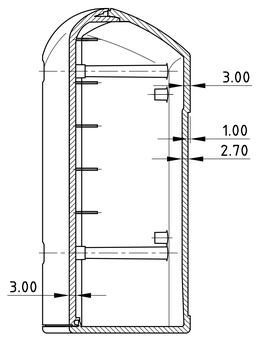

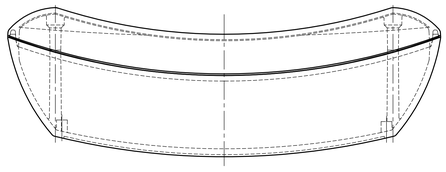

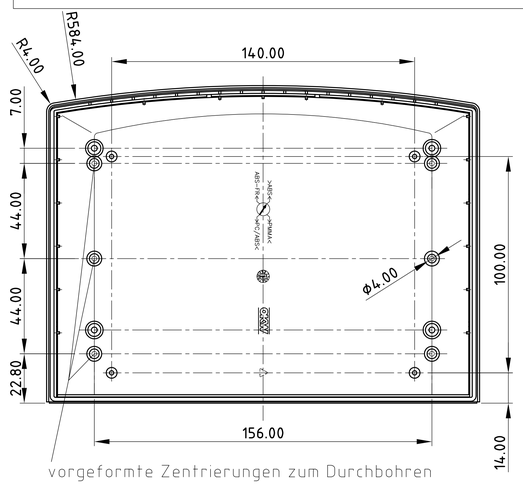

vorgeformte Zentrierungen zum Durchbohren
(für Gurtschlaufen-Befestigung)

pre-shaped centers for boring through
(for strap attachment)

H (PH1)

Z (PZ1)

Informationskopie wird nicht aktualisiert / Copy for Information will not be updated	Erserb. am: 05.12.05	Material:	Toleranzen: DIN 16901 T130
	Ersteller: Hasselb		
	Freigeber:	Farbe:	Zeichnungsart: AUNOR
	Rev. Index: 2		
	Stand: 11.07.06		

Technische Änderungen vorbehalten, Irrtümer und Druckfehler begründen keinen Anspruch auf Schadenersatz. Wichtige Einbaumaße bitte direkt mit dem aktuellen Produkt abstimmen.
Subject to technical modification without prior notice. Typographical and other errors do not justify any claim for damages. All dimensions should be verified using an actual moulded part.
Sous reserve de modifications techniques. Toute erreur ou faute d'impression ne justifie aucune demande d'indemnisation. Nous prions les clients de vérifier les dimensions des composants avec les boîtiers avant le montage.

This document contains proprietary information of OKW Gehäusesysteme GmbH and is tendered subject to the conditions that the information be retained in confidence and that it shall not be used or incorporated in any product.

OKW GEHÄUSE SYSTEME

ERGO-CASE L
ohne Batteriefach F / H
B702.2..

Maßstab: 1:1
DIN 6 Teil 2
Bearbeiter: Hasselb
Dateiname: 000080001

Für dieses Dokument behalten wir uns alle Urheberrechte vor. Es darf auch auszugsweise weder vervielfältigt noch Dritten in irgendeiner Form zugänglich gemacht werden.